UNITED STATES SECURITIES AND EXCHANGE COMMISSION

WASHINGTON, D.C. 20549

FORM 8-K

CURRENT REPORT

Pursuant to Section 13 or 15(d) of the Securities Exchange Act of 1934

Date of Report (Date of earliest event reported): May 05, 2022

REMITLY GLOBAL, INC.

(Exact name of Registrant as Specified in Its Charter)

021-344104 (Commission File Number)

83-2301143 (IRS Employer Identification No.)

Delaware (State or Other Jurisdiction of Incorporation)

> 1111 Third Avenue, Suite 2100 Seattle, WA 98101 ess of Principal Executive Office

Zip Code) (Ad

(888) 736-4859 strant's Telephone Number, Including Area Code)

Not Applicable (Former Name or Former Address, if Changed Since Last Report)

Check the appropriate box below if the Form 8-K filing is intended to simultaneously satisfy the filing obligation of the registrant under any of the following provisions (see General Instructions A.2. below):

(Reg

□ Written communications pursuant to Rule 425 under the Securities Act (17 CFR 230.425)

Title of each class:

Common Stock, par value \$0.0001 per share

□ Soliciting material pursuant to Rule 14a-12 under the Exchange Act (17 CFR 240.14a-12)

□ Pre-commencement communications pursuant to Rule 14d-2(b) under the Exchange Act (17 CFR 240.14d-2(b))

Dere-commencement communications pursuant to Rule 13e-4(c) under the Exchange Act (17 CFR 240.13e-4(c))

Securities registered pursuant to Section 12(b) of the Act: Trading Symbol(s): RELY

Name of each exchange on which registered NASDAQ

Indicate by check mark whether the registrant is an emerging growth company as defined in Rule 405 of the Securities Act of 1933 (§230.405 of this chapter) or Rule 12b-2 of the Securities Exchange Act of 1934 (§240.12b-2 of this chapter).

Emerging growth company \boxtimes

If an emerging growth company, indicate by check mark if the registrant has elected not to use the extended transition period for complying with any new or revised financial accounting standards provided pursuant to Section 13(a) of the Exchange Act.

Item 2.02 Results of Operations and Financial Condition.

On May 5, 2022, Remitly Global, Inc. (the "Company") issued a press release announcing its financial results for the fiscal quarter ended March 31, 2022. A copy of the press release is furnished as Exhibit 99.1 hereto and is incorporated by reference herein.

Item 5.02 Departure of Directors or Certain Officers; Election of Directors; Appointment of Certain Officers; Compensatory Arrangements of Certain Officers.

On May 5, 2022, Remitly Global, Inc. (the "Company") announced that Susanna Morgan, its Chief Financial Officer (the "CFO"), will be leaving her position with the Company later this year. Ms. Morgan's resignation did not result from any disagreement regarding the Company's financial reporting or accounting policies, procedures, estimates, or judgments. Ms. Morgan has agreed to remain in her position as CFO until an appropriate successor has been identified and to continue with the Company in an advisory capacity and assist in the transition of her duties through September 30, 2022 or such other time as is agreed upon with Ms. Morgan. An executive search is underway by the Company for a new Chief Financial Officer. The Company has retained a national firm to assist in the search.

The Company and Ms. Morgan will enter into a general release consistent with her employment agreement. Ms. Morgan's existing compensation arrangements will continue during her remaining period of employment.

Item 7.01 Regulation FD Disclosure.

On May 5, 2022, Remitly Global, Inc. (the "Company") provided an investor presentation that will be made available on the investor relations section of the Company's website at https://ir.remitly.com/. The investor presentation is furnished as Exhibit 99.2 to this Current Report on Form 8-K and is incorporated by reference herein.

The information in Items 2.02 and 7.01 of this Current Report, including the accompanying Exhibit 99.1 and Exhibit 99.2, is being furnished and shall not be deemed "filed" for the purposes of Section 18 of the Securities Exchange Act of 1934, as amended (the "Exchange Act"), or otherwise subject to the liabilities of Section 18. The information in Items 2.02 and 7.01 of this Current Report, including the accompanying Exhibit 99.1 and Exhibit 99.2, shall not be incorporated by reference into any registration statement or other document filed pursuant to the Securities Act of 1933, as amended, or the Exchange Act, regardless of any general incorporation language contained in such filing.

Item 9.01 Financial Statements and Exhibits.

(d) Exhibits

Exhibit No.

 Description

 99.1
 Press Release dated May 5, 2022

99.2 Investor Presentation dated May 5, 2022

104 Cover page interactive data file (embedded with the inline XBRL document)

SIGNATURES

Pursuant to the requirements of the Securities Exchange Act of 1934, the registrant has duly caused this report to be signed on its behalf by the undersigned thereunto duly authorized.

Remitly Global, Inc.

Date: May 5, 2022

By: /s/ Susanna Morgan

Susanna Morgan Chief Financial Officer (Principal Financial and Accounting Officer)



Remitly Reports First Quarter 2022 Results

Active customers up 42% year over year Send volume up 43% year over year Revenue up 49% year over year Raisina 2022 revenue outlook

SEATTLE, WA / May 5, 2022 / GlobeNewswire / - Remitly Global, Inc. (NASDAQ: RELY), a leading digital financial services provider for immigrants and their families in over 160 countries around the world, reported results for the first quarter ended March 31, 2022.

"We had a strong start to the year and delivered peace of mind to millions of customers sending money home," said Matt Oppenheimer, Remitly's Chief Executive Officer. "Looking ahead, we have raised our revenue outlook for 2022 as we are seeing the benefit from strong repeat usage and new customer growth at highly attractive unit economics. We plan to continue our disciplined investments in redefining the remittance experience, developing new products for immigrants and expanding across the globe. We believe our investments will enable us to accomplish our vision of transforming the lives of immigrants and their families by providing the most trusted financial services on the planet."

First Quarter 2022 Highlights and Key Operating Data:

- (All comparisons relative to the first quarter of 2021)
 - Active customers increased to 3.0 million, from 2.1 million, up 42%.
 - Send volume increased to \$6.1 billion, from \$4.3 billion, up 43%. Revenue totaled \$136.0 million, compared to \$91.1 million, up 49%.
 - Net loss was \$23.3 million, compared to \$7.8 million.
 - Adjusted EBITDA was \$(12.1) million, compared to \$(5.8) million.

2022 Financial Outlook:

For fiscal year 2022, Remitly currently expects:

Total revenue in the range of \$610 million to \$620 million, representing a growth rate of 33% to 35% year over year. This outlook reflects an increase from our prior outlook of \$605 million to \$615 million.
 Adjusted EBITDA in the range of \$(40) million to \$(30) million.

Leadership Transition:

Today, Remitly is announcing that Chief Financial Officer Susanna Morgan has decided to leave the Company later this year in order to pursue other opportunities. A search for the next CFO is underway by the Company with the assistance of an executive search firm. Ms. Morgan will continue as CFO until a successor is in place and she will continue with the Company in an advisory capacity thereafter, until September 30, 2022, to ensure a smooth transition.

Reconciliation of GAAP to Non-GAAP Financial Measures:

A reconciliation of GAAP to non-GAAP financial measures has been provided in the financial statement tables included in this earnings release. An explanation of these measures is also included below under the heading "Non-GAAP Financial Measures." We have not provided a quantitative reconciliation of forecasted Adjusted EBITDA to forecasted GAAP net income (loss) or to forecasted GAAP income (loss) before income taxes within this earnings release because we cannot, without unreasonable effort, calculate certain reconciling items with confidence due to the variability, complexity and limited visibility of the adjusting items that would be excluded from forecasted Adjusted EBITDA. These items include but are not limited to income taxes and stock-based compensation expense which are directly impacted by unpredictable fluctuations in the market price of our common stock.

Note: All percentage changes described within this press release are calculated using amounts in the Company's Annual Reports on Form 10-K and Quarterly Reports on Form 10-Q filed with the Securities and Exchange Commission (SEC), for which revenue and active customers are presented in thousands and send volume is presented in millions. Rounding differences may occur when individually calculating percentages or totals from rounded amounts included within the press release body as compared to the amounts included with the Company's SEC filings.

Webcast Information

Remitly will host a webcast at 5:00 PM Eastern Time on Thursday, May 5, 2022 to discuss its first quarter 2022 financial results. The live webcast and investor presentation will be accessible on Remitly's website at https://ir.remitly.com/. A webcast replay will be available on our website at https://ir.remitly.com/ following the live event.

We have used, and intend to continue to use, the Investor Relations section of our website at https://ir.remitly.com as a means of disclosing material non-public information and for complying with our disclosure obligations under Regulation FD.

Non-GAAP Financial Measures

Some of the financial information and data contained in this presentation, such as Adjusted EBITDA and non-GAAP operating expenses, have not been prepared in accordance with United States generally accepted accounting principles ("GAAP").

We regularly review our key business metrics and non-GAAP financial measures to evaluate our performance, identify trends affecting our business, prepare financial projections, and make strategic decisions. We believe that these key business metrics and non-GAAP financial measures provide meaningful supplemental information for management and investors in assessing our historical and future operating performance. Adjusted EBITDA and non-GAAP operating expenses are key output measures used by our management to evaluate our operating performance, inform future operating partice and make strategic long-term decisions, including those relating to operating expenses and the allocation of internal resources. Remitly believes that the use of Adjusted EBITDA and non-GAAP operating expenses provide additional tools to assess operational performance and trends in, and in comparing Remitly's financial measures with, other similar companies, many of which present similar non-GAAP financial measures to investors. Remitly's non-GAAP financial measures used by other companies. The presentation of non-GAAP financial measures is not intended to be considered in isolation or as a substitute for, or superior to, financial measures determined in accordance with GAAP. Because of the limitations of non-GAAP financial measures you should consider the non-GAAP financial measures is necessitiated and the regulation of these non-GAAP financial measures to the most comparable financial measures determined in accordance with GAAP. Because of the limitations of non-GAAP financial measures is not intended to be considered in isolation or as a substitute for, or superior to, financial tated notes thereto. Please refer to the non-GAAP financial measures to the most comparable financial measures and the related notes thereto. Please refer to the non-GAAP financial measures to the most comparable financial measures prepared in accordance with GAAP.

We calculate Adjusted EBITDA as net loss adjusted by i) interest expense, net; ii) provision for income taxes; iii) noncash charge of depreciation and amortization; iv) other expense (income), net, including gains and losses from the remeasurement of foreign currency assets and liabilities into their functional currency; and v) non-cash stock-based compensation expense, net, as well as non-cash charges associated with our donation of common stock in connection with our Pledge 1% commitment. We calculate non-GAAP operating expenses as our GAAP operating expenses adjusted by i) non-cash stock-based compensation expense, as well as ii) non-cash charges associated with our donation of common stock in connection with our Pledge 1% commitment.

Forward Looking Statements

This press release contains forward-looking statements within the meaning of the Private Securities Litigation Reform Act of 1995. All statements other than statements of historical fact are forward-looking statements. These statements include, but are not limited to, statements regarding our future operating results and financial position, including our fiscal year 2022 financial outlook, including forecasted fiscal year 2022 revenue and Adjusted EBITDA, anticipated future expenses and investments, expectations relating to certain of our key financial and operating metrics, our business strategy and plans, market growth, our market position and potential market opportunities, and our objectives for future operations. The words "believe," "may," "will," "estimate," "optential," "continue," "anticipate," "lintend," "expect," "could," "would," "project," "plan," "target," and similar expressions are intended to identify forward-looking statements. Forward-looking statements are based on management's expectations, assumptions, and projections based on information available at the time the statements were made. These forward-looking statements are subject to a number of risks, uncertainties, and assumptions, including risks and uncertainties related to: our ability to successfully execute our business and growth strategy, our ability to achieve and maintain future profitability, our ability to further penetrate our existing customer base and expand our customer base in existing and new corridors, our ability to expand into broader financial services, our ability to oblity to expand international protect, and enhance our

intellectual property and other proprietary rights, our ability to keep data and our technology platform secure, the success of any acquisitions or investments that we make, our ability to compete effectively, and our ability to stay in compliance applicable laws and regulations, our ability to buy foreign currency at generally advantageous rates, and the effects of changes to immigration laws, macroeconomic conditions and geopolitical forces on our customers and business operations. It is not possible for our management to predict all risks, nor can we assess the impact of all factors on our business or the extent to which any factor, or combination of factors, may cause actual results to differ materially from those contained in any forward-looking statements we may make. In light of these risks, uncertainties, and assumptions, our actual results could differ materially adversely from those anticipated or implied in the forward-looking statements. Further information on risks that could cause actual results to differ materially from thore anticipated or implied in the SEC, and within our annual report on Form 10-K for the year ended December 31, 2021 filed with the SEC, which are or will be available on our website at https://ir.remitly.com and on the SEC's website at www.sec.gov. Except as required by law, we assume no obligation to update these forward-looking statements, or to update the reasons if actual results differ materially from those anticipated in the forward-looking statements.

About Remitly

Remitly is a leading digital financial services provider for immigrants and their families in over 160 countries around the world. Remitly helps immigrants send money home in a safe, reliable and transparent manner. Its digitally-native, cross-border remittance app eliminates the long wait times, complexities and fees typical of traditional remittance processes. Building on its strong foundation, Remitly is expanding its suite of products to further its mission and transform financial services for immigrants all around the world. Founded in 2011, Remitly is headquartered in Seattle and has seven global offices, including London, Cork, Singapore, Manila and Managua.

4

Contacts

Media: Danielle Vincent <u>remitly@inkhouse.com</u>

Investor Relations: Stephen Shulstein

Vice President of Investor Relations stephens@remitly.com

REMITLY GLOBAL, INC. Condensed Consolidated Statements of Operations (unaudited)

		Three Months Ended March 31,		
(in thousands, except share and per share data)		2022	2021	
Revenue	\$	136,014 \$	91,05	
Costs and expenses				
Transaction expenses ⁽¹⁾		56,263	41,110	
Customer support and operations ^{(1) (2)}		13,870	8,631	
Marketing ^{(1) (2)}		40,621	26,116	
Technology and development ^{(1) (2)}		23,575	11,644	
General and administrative ^{(1) (2)}		23,342	10,882	
Depreciation and amortization		1,517	1,245	
Total costs and expenses		159,188	99,628	
Loss from operations		(23,174)	(8,572	
Interest income		36	5	
Interest expense		(313)	(259	
Other income, net		669	1,426	
Loss before provision for income taxes		(22,782)	(7,400	
Provision for income taxes		528	370	
Net loss attributable to common stockholders	\$	(23,310) \$	(7,770	
Net loss per share attributable to common stockholders:				
Basic and diluted	\$	(0.14) \$	(0.34	
Weighted-average shares used in computing net loss per share attributable to common stockholders:				
Basic and diluted		164,391,753	22,711,379	
(1) Exclusive of depreciation and amortization, shown separately, above. (2) Includes stock-based compensation expense, net.				
Stock-based Compensation Expense, net:				
		Three Months Ended March 31,		
(in thousands)	202	2	2021	
Customer support and operations	\$	93 \$	8	
Marketing		1,032	285	

Customer support and operations	φ	55	φ	U
Marketing		1,032		285
Technology and development		4,072		590
General and administrative		4,397		639
Total	\$	9,594	\$	1,522

REMITLY GLOBAL, INC. Condensed Consolidated Balance Sheets (unaudited)

	March 31,	December 31,
(in thousands)	2022	2021
Assets		
Current assets	•	¢
······································	\$ 444,605	
Disbursement prefunding	57,177	
Customer funds receivable, net	81,702	
Prepaid expenses and other current assets	23,413	· · · · · · · · · · · · · · · · · · ·
Total current assets	606,897	
Restricted cash	51	
Property and equipment, net	9,671	
Operating lease right-of-use assets	7,272	
Other non-current assets, net	3,645	3,510
Total assets	\$ 627,536	\$ 625,664
Liabilities and Stockholders' Equity		
Current liabilities		
Accounts payable	\$ 6,048	\$ 1,210
Customer liabilities	80,926	70,483
Accrued expenses and other current liabilities	60,001	66,683
Operating lease liabilities	3,590	3,240
Total current liabilities	150,565	141,616
Operating lease liabilities, non-current	4,362	2,907
Other non-current liabilities	1,106	813
Total liabilities	\$ 156,033	\$ 145,336
Commitments and contingencies		
Stockholders' equity		
Common stock	17	16
Additional paid-in capital	753,983	739,503
Accumulated other comprehensive income	257	253
Accumulated deficit	(282,754	(259,444)
Total stockholders' equity	471,503	480,328
Total liabilities and stockholders' equity	\$ 627,536	\$ 625,664

REMITLY GLOBAL, INC. Condensed Consolidated Statements of Cash Flows (unaudited)

	Three Months Ended March 31,				
(in thousands)	 2022	2021			
Cash flows from operating activities	 				
Net loss	\$ (23,310) \$	(7,770)			
Adjustments to reconcile net loss to net cash used in operating activities					
Depreciation and amortization	1,517	1,245			
Stock-based compensation expense, net	9,594	1,522			
Other	83	7			
Changes in operating assets and liabilities:					
Disbursement prefunding	62,450	34,425			
Customer funds receivable	(14,453)	(11,298)			
Prepaid expenses and other assets	(6,221)	(5,165)			
Operating lease right-of-use assets	807	661			
Accounts payable	4,857	8,474			
Customer liabilities	10,257	48,390			
Accrued expenses and other liabilities	(4,362)	(6,740)			
Operating lease liabilities	(969)	(835)			
Net cash provided by operating activities	40,250	62,916			
Cash flows from investing activities					
Purchases of property and equipment	(872)	(265)			
Capitalized internal-use software costs	(753)	(933)			
Net cash used in investing activities	(1,625)	(1,198)			
Cash flows from financing activities					
Proceeds from issuance of Series F convertible preferred stock, net of issuance costs	_	3,000			
Proceeds from exercise of stock options	2,601	1,126			
Repayments of revolving credit facility borrowings, net	_	(15,000)			
Net cash provided by (used in) financing activities	2,601	(10,874)			
Effect of foreign exchange rate changes on cash, cash equivalents and restricted cash	117	84			
Net increase in cash, cash equivalents and restricted cash	41,343	50,928			
Cash, cash equivalents, and restricted cash at beginning of period	403,313	188,075			
Cash, cash equivalents, and restricted cash at end of period	\$ 444,656 \$	239,003			
Supplemental disclosure of cash flow information	 				
Cash paid for interest	\$ 227 \$	192			
Cash paid for income taxes	605	46			
Supplemental disclosure of non-cash investing and financing activities					
Operating lease right-of-use assets obtained in exchange for operating lease liabilities	\$ 2,830 \$	_			
Vesting of early exercised options	205	53			
Non-cash issuance shares through Employee Stock Purchase Plan	1,882	_			
Reconciliation of cash, cash equivalents and restricted cash					
Cash and cash equivalents	\$ 444,605 \$	238,502			
Restricted cash	51	501			
Total cash, cash equivalents and restricted cash	\$ 444,656 \$	239,003			

REMITLY GLOBAL, INC. Reconciliation of GAAP to Non-GAAP Financial Measures (unaudited)

Reconciliation of net loss to Adjusted EBITDA:

	Three Months Ended March 31,			
(in thousands)	-	2022	2021	
Net loss	\$	(23,310) \$	(7,770)	
Add:				
Interest expense, net		277	254	
Provision for income taxes		528	370	
Depreciation and amortization		1,517	1,245	
Foreign exchange (gain) loss		(669)	(1,426)	
Stock-based compensation expense, net		9,594	1,522	
Adjusted EBITDA	\$	(12,063) \$	(5,805)	

Reconciliation of operating expenses to non-GAAP operating expenses:

Three Months Ended March 31,			
	2022	2021	
\$	13,870	5	8,631
	93		8
\$	13,777	5	8,623
	Three Months En	ded March 31,	
	2022	2021	
\$	40,621	\$	26,116
	1,032		285
\$	39,589	5	25,831
	Three Months En	ded March 31,	
	2022	2021	
\$	23,575	\$	11,644
	4,072		590
\$	19,503	5	11,054
	Three Months En	ded March 31,	
	2022	2021	
\$	23,342	5	10,882
	4,397		639
\$	18,945	\$	10,243
	\$ 	\$ 13,870 9 93 \$ 13,777 9 Three Months En 2022 \$ 40,621 9 1,032 \$ 39,589 9 Three Months En 2022 \$ 23,575 9 4,072 \$ 19,503 9 Three Months En 2022 \$ 23,575 9 4,072 \$ 19,503 9	\$ 13,870 \$ 93 93 93 \$ 13,777 \$ Three Months Ended March 31, 2022 2021 \$ 40,621 \$ 1,032 \$ 1,032 \$ 39,589 \$ Three Months Ended March 31, 2022 2021 \$ 23,575 \$ 4,072 \$ 4,072 \$ 19,503 \$ Three Months Ended March 31, 2022 2021 \$ \$ 19,503 \$ Three Months Ended March 31, 2022 2021 \$



Investor Presentation

First Quarter 2022 Earnings May 5, 2022

Forward-Looking Statements

This presentation contains forward-looking statements within the meaning of the Private Securities Litigation Reform Act of 1995. All statements other than statements of historical fact are forward-looking statements. These statements include, but are not limited to, statements regarding our future operating results and financial position, including our fiscal year 2022 financial outlook, including forecasted fiscal year 2022 revenue and Adjusted EBIDA, anticipated future expenses and investments, expectations relating to certain of our key financial and operating metrics, our business strategy and plans, market growth, our market position and potential market opportunities, and our objectives for future operations. The words "believe," "may," "will," "estimate," "potential," continue," "anticipate," "intend," "expect," "could," "would," "project," "plan," "target," and similar expressions are intended to identify forward-looking statements. Forward-looking statements are based on management's expectations, assumptions, including, without limitation, risks and uncertainties related to: cur ability to successfully execute our business and growth strategy, our ability to axpland into the profitability, our ability to expand internationally, the success of any acquisitions or investments, our expectations concerning relationships with third parties, including strategic, banking and disbursement parteers, our ability to obtain, maintain, protect, and enhance our management to any acquisitions or investments that we make, our ability to compete frectively, and our ability to say in compliance with applicable laws and regulations, our desitive to buy foreign currency at generally advantageous rates, and the effects of changes to immigration laws, macroeconomic conditions and geopolitical forces on our customers and business operations. It is not possible for our management to predict all risks, nor can we assess the impact of all factors on our business and regulations, our activity to obtain, and assumptions, indura

A reconciliation of GAAP to non-GAAP financial measures has been provided in the Appendix included in this presentation. An explanation of these measures is also included in the Appendix within this presentation under the heading "Non-GAAP Financial Measures." We have not provided a quantitative reconciliation of forecasted Adjusted EIITDA to forecasted GAAP net income (loss) or to forecasted GAAP Financial Measures." We have not provided a quantitative reconciliation of corecasted adjusted EIITDA to forecasted GAAP net income (loss) or to forecasted GAAP financial Measures." We have not provided a quantitative reconciliation of corecasted adjusted EIITDA to forecasted GAAP net income (loss) or to forecasted GAAP financial Measures." We have not provided a guantitative reconciliation because we cannot, without unreasonable effort, calculate certain reconciling items with confidence due to the variability, complexity and limited visibility of the adjusting items that would be excluded from forecasted Adjusted EIITDA. These items include but are not limited to income taxes and stock-based compensation expense which are directly impacted by unpredictable fluctuations in the market price of our common stock.

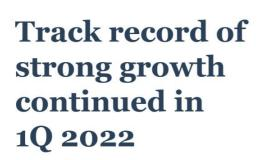
S 2 May 2022 / © 2022 Remitly Inc.

1Q Strategic Overview



Matt Oppenheimer Co-Founder & CEO

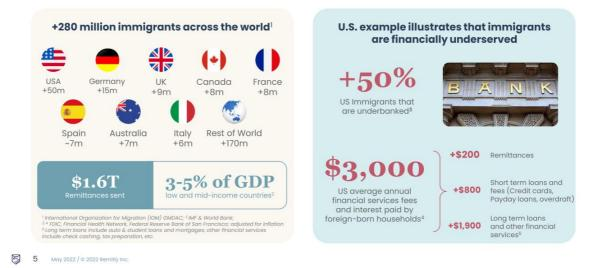
🚫 3 May 2022 / © 2022 Remitly






S 4 May 2022 / © 2022 Remitly Inc.

Our target customers are not served well by traditional financial services





Legacy cross border remittance industry is broken

¹² The World Bank, Remittance Prices Worldwide available at www.worldbank.org
 6 May 2022 / © 2022 Remitly Inc.

Remitly is creating an enduring customer preference by providing trusted service



¹ Represents Remitly Internal disbursement data for 1Q 2022
 7 May 2022 / © 2022 Remitly Inc.

Remittances TAM

\$1.6T¹

Global remittances through both formal and informal channels

Opportunity is massive and we are just getting started

¹ Remitly Form 10-K. ² Remitly Form 10-K and The World Bank, Migration and Development Brief 35, Nov 2021

S 8 May 2022 / © 2022 Remitly Inc.

Remitly SAM

 $$589B^{2}$

2021 World Bank estimate of remittance flows to Low and Middle Income countries

())

- Majority of remittances still flow through 'brick and mortar' channels, including informal remittance systems (e.g. hawala, fie-chien, etc.)
- Digital remittances account for ~15-25% of total addressable market, but mix shift is occurring rapidly
- 49% YoY 1Q22 revenue growth rate for Remitly demonstrates our ability to gain share
- Achieving scale rapidly and effectively is essential to long term success

	Current	01	Marketing	Acquire n unit econ	ew customers at strong omics	
Focused investments to drive	Impact	02	Global network	increase	o new geographies and payment and disbursement or customers	
continued growth	t	ear- erm npact	03 Remitt produc	sy sy	fferentiated features, risk rstems, infrastructure and ustomer support	
		Mid-tern impact	04 pr	ew oducts nd services	Additional offerings to serve our customers' needs and increase engagement	
S 9 May 2022 / © 2022 Remitly Inc.						

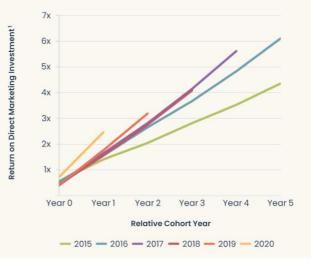
Cumulative Return on Initial Direct Marketing Investment by Cohort

Marketing investments generate strong returns

Return on marketing investment is the ratio of revenue, net of transaction expenses, to "Customer Acquisition Cost" or "CAC.""CAC" there is to direct marketing expenses deployed to acquire new customers. Direct marketing expenses exclude experimental spend used to test new marketing channels, creative production expenses, endorser costs, customer research expenses, gapery lees, personnel costs, or other fixed operating expenses that support the marketing team. The calculation of this metric may differ from other similarly titled metrics used by other companies, analysts, or investors.

² Year 0 represents the year of acquisition for each cohort shown. As new customers are acquired throughout Year 0, their average tenure exiting this period is typically less than six months (more customers are added in the back half of the year due to continued growth and seasonally). Years 1⁻⁵ represent the full annual period for each cohort. For example Year I for the 2020 cohort includes all of 2020.

3 10 May 2022 / © 2022 Remitly Inc.



Our global network is continuously expanding and is a key growth driver



Data as of 1Q 2022

+90% App UX App offered in 14 languages and adding more of customers engage with Remitly on their phones • 3 taps to send for repeat customers • Easy in-app access to help center 4.9 * **Product & Risk & Fraud Management** Technology • Reduced fraud sideline rates • Reduced customer loss due to KYC investments verification friction 4.8 荣 Machine learning algorithm drive superior Android Google Play rating² (~375k reviewers) Infrastructure & Security customer • High 24/7/365 platform availability **A** • Lower security threats experience +99.96% • Plug-n-play corridor launches Customer Support • Lower KYC time and touches per review 0 8 • High repeat transaction post review Lower cancellation rates ^{1,2} App Store and Google Play rating as of April 2022 ³ Remitly internal data for 1Q 2022

3 12 May 2022 / © 2022 Remitty Inc.

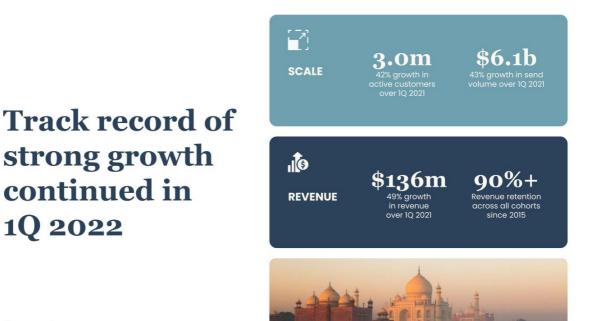


1Q Financial Results

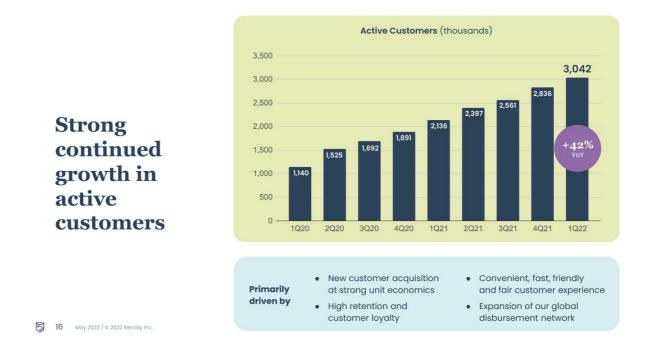


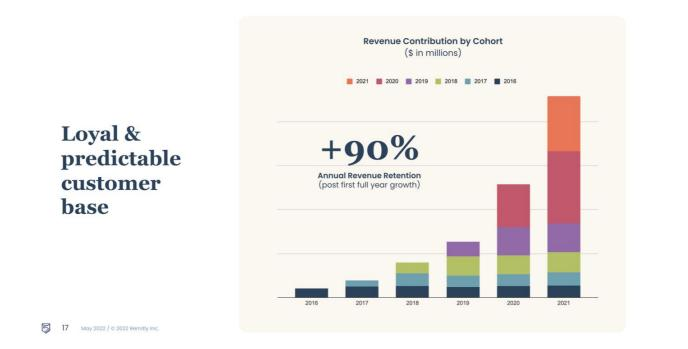
Susanna Morgan

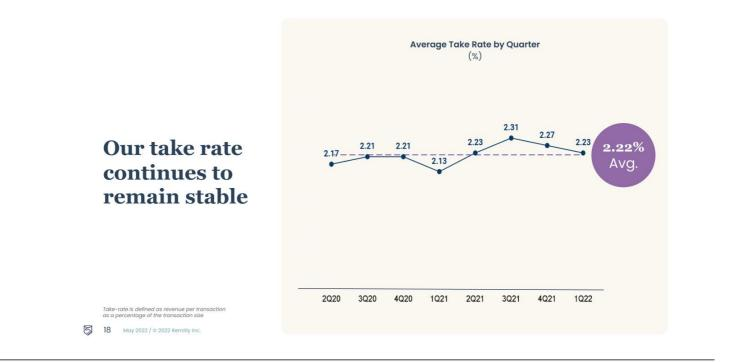
🚫 14 May 2022 / © 2022 Remit

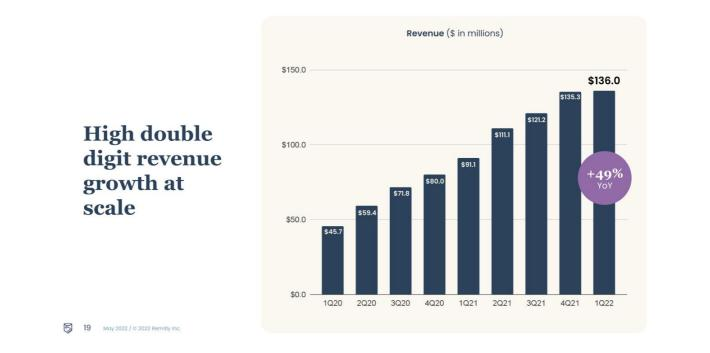


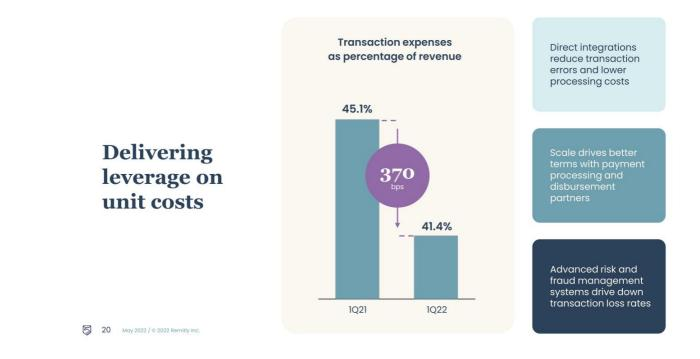
S 15 May 2022 / © 2022 Remitly Inc.

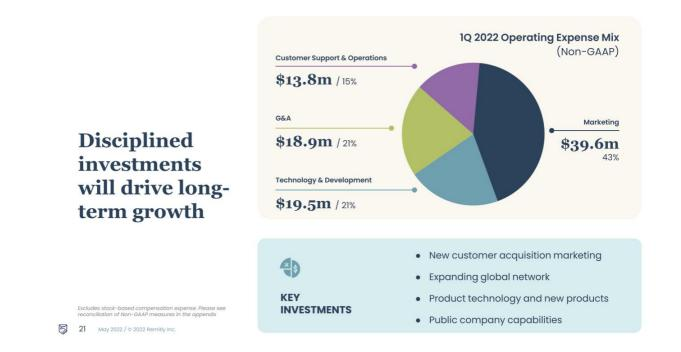














Strong balance sheet to execute on growth

Please see reconciliation of Non-GAAP measures in the appendi

S 22 May 2022 / © 2022 Remitty Inc.

(\$12)m IQ22 Adjusted EBITDA

(\$23)m IQ22 GAAP Net Loss



\$445m Cash as of 3/31/22

(8.9)% IQ22 Adjusted EBITDA Margin







I wanted to send money to my girlfriend who is in the Philippines and it was a great experience using Remitly. My experience with the money transfer companies I used before was really bad. They made sending money really hard and I would get rejected! I am proud to help support my girlfriend back home and I feel that Remitly treats me with dignity and I know she receives the money safe and sound. This is the way it should be! We thank your company for providing a great service for us.

S 25 May 2022 / © 2022 Remitly Inc.

Floyd

Remitly user since 2021 Sends money from USA to the Philippines





S 26 May 2022 / © 2022 Remitly Inc.

Non-GAAP Measures

Some of the financial information and data contained in this presentation, such as Adjusted EBITDA and non-GAAP operating expenses, have not been prepared in accordance with United States generally accepted accounting principles ("GAAP").

We regularly review our key business metrics and non-GAAP financial measures to evaluate our performance, identify trends affecting our business, prepare financial projections, and make strategic decisions. We believe that these key business metrics and non-GAAP financial measures provide meaningful supplemental information for management and investors in assessing our historical and future operating performance. Adjusted EBITDA and non-GAAP operating expenses are key output measures used by our management to evaluate our operating performance, inform future operating pans, and make strategic long-term decisions, including those relating to operating expenses and the allocation of internal resources. Remitly believes that the use of Adjusted EBITDA and non-GAAP operating expenses provide additional tools to assess operational performance and trends in, and in comparing Remitly's financial measures with, other similar companies, many of which present similar non-GAAP financial measures to investors. Remitly's non-GAAP financial measures may be different from non-GAAP financial measures used by other companies. The presentation of non-GAAP financial measures is not intended to be considered in isolation or as a substitute for, or superior to, financial measures determined in accordance with GAAP. Because of the limitations of non-GAAP financial measures, you should consider the non-GAAP financial measures to the related notes thereto. Please refer to the non-GAAP financial measures to the most comparable financial measure prepared in accordance with GAAP.

We calculate Adjusted EBITDA as net loss adjusted by i) interest expense, net; ii) provision for income taxes; iii) noncash charge of depreciation and amortization; iv) other expense (income), net, including gains and losses from the remeasurement of foreign currency assets and liabilities into their functional currency; and v) non-cash stock-based compensation expense, net, as well as non-cash charges associated with our donation of common stock in connection with our Pledge 1% commitment. We calculate non-GAAP operating expenses as our GAAP operating expenses adjusted by i) non-cash stock-based compensation expense, as well as ii) non-cash charges associated with our Pledge 1% commitment.

S 27 May 2022 / © 2022 Remitly Inc.

Non-GAAP Reconciliation

Reconciliation of operating expenses to non-GAAP operating expenses (in thousands)	1Q 2022
Customer support and operations	\$13,870
Excluding: Stock-based compensation expense, net	93
Non-GAAP customer support and operations	\$13,777
Marketing	\$40,621
Excluding: Stock-based compensation expense, net	1,032
Non-GAAP marketing	\$39,589
Technology & development	\$23,575
Excluding: Stock-based compensation expense, net	4,072
Non-GAAP technology and development	\$19,503
General and administrative	\$23,342
Excluding: Stock-based compensation expense, net	4,397
Non-GAAP General and administrative	\$18,945

3 28 May 2022 / © 2022 Remitty Inc.

Non-GAAP Reconciliation

Reconciliation of net loss to Adjusted EBITDA (in thousands)	1Q 2022
Net loss	(\$23,310)
Add:	
Interest expense, net	277
Provision for income taxes	528
Depreciation and amortization	1,517
Foreign exchange (gain) loss	(669)
Stock-based compensation expense, net	9,594
Adjusted EBITDA	(\$12,063)
Revenue	\$136,014
Adjusted EBITDA margin	(8.9%)

3 29 May 2022 / © 2022 Remitly Inc.

